
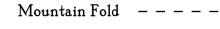
Secret Garden Pop-Up Book

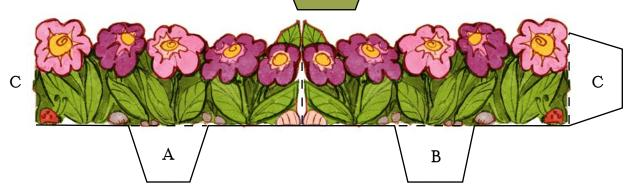
Score the dotted lines and cut out the pieces. Fold and glue C tab, let dry. Carefully cut slits for A, B, D and E. Fold fox along the dashed line. Feed A and B tabs through slits and glue or tape. Feed D and E tabs through D and E slits and glue or tape.

Glue F,G and H flowers and fold flat. Fold and glue covers to finish the book.









Η

